
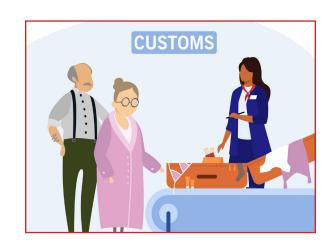
## **UNIT 4: GOING THROUGH CUSTOMS**







## SITUATED ENGLISH

STUDY & LEARN 2021-1-PL01-KA220-ADU-000033465



Funded by the European Union. Views and opinions expressed are however those of the author(s) only and do not necessarily reflect those of the European Union or the European Education and Culture Executive Agency (EACEA). Neither the European Union nor EACEA can be held responsible for them.

# **SECTION A**

### **KEY VOCABULARY**



Currency



ID card



Tobacco products



Passport



Handbag/Hand luggage



Alcoholic drinks



Illegal items



Suitcase



Firearm



Metal detector



Body scanner



Customs officer





Section B

Section C

Section D

Final Step

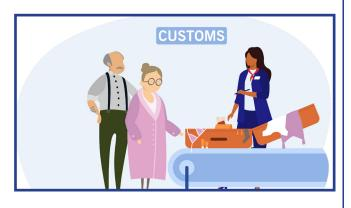
Videos

## **SECTION B**

### What you might hear and see



- What is the purpose of your visit?
- How long do you intend to stay here?
- What is your occupation?
- Do you have any relatives or family members here?
- How much money do you have available for this trip?
- Are you travelling alone?
- Where are you going to stay?
- What is your final destination?
- Are you carrying any illegal items?
- Do you have anything to declare?
- Do you have any valuables or alcohol to declare?
- You can go ahead.



- Could you put your handbag on the table, please?
- Please open your bag.
- What do you have in your luggage?
- Is this your first time visiting this country?
- Put your bags on the counter and open them.
- You may zip up your bag now.
- Who packed your bags?



### What you might need to SAY or ASK in this place

Greetings	Hello Good afternoon Good evening
Thanking	Thank you Thanks a lot
Responding to a customs officer's questions.	I am sorry. Can you say that again, please? Excuse me, I don't understand. I am travelling with my friend. I am visiting my relatives. I have nothing to declare. I will stay at a hotel. I am retired. This is my first visit. I only have my personal belongings. That is medicine for my stomach. It is a gift for my friend.
Leave-taking expressions	Have a nice day. Good bye.



Section B

Section C

Section D


Final Step

Videos

## **SECTION D**

#### **Basic Dialogues for Going Through Customs**

#### **At customs**



Customs officer: May I see your passport and customs

declaration form. ma'am?

Passenger: Certainly. Here you are.

Customs officer: Do you have anything to declare?

Passenger: No, nothing at all.

Customs officer: What do you have in this suitcase?

Passenger: Only my personal belongings.

**Customs officer:** How much currency are you carrying with you? **Passenger:** I have four thousand euros and seven hundred US

dollars.

Customs officer: That's fine, thank you. You can proceed. Have a

nice stay.

Passenger: Thank you, ma'am. Have a good day.



ction A Section B

Section C

Section D

Final Step

Videos

## FINAL STEP

#### **Exercises**

Write down the words used for the pictures below.







.....



Fill in the Dialogue below.

Put a tick next to the statements you hear at the customs.

Welcome on board.

Do you have anything to declare?
I'd like a window seat, please.

Are you carrying any illegal items?

Can I have a blanket?

Please open your bag.
I'd like water, please.



Section B

Section C

Section D

Final Step

Videos

## FINAL STEP

### **Exercises**

Dialogue at the customs: Elene and Erasmus are going through customs.



Read the dialogue below and fill in the blanks with the most appropriate option.

- a) We are here for holiday.
- b) Enjoy your stay.
- c) Here's the receipt.
- d) Do you intend to stay?
- e) What is your final destination?
- f) Are you bringing in any restricted items?

?



n A Section B

Section C

Section D

Final Step

Videos

# **VIDEOS**

### **External Video Links**

- https://www.youtube.com/watch?v=RFV0hZpmmr4&t=45s
- https://www.youtube.com/watch?v=JxgFPHiMKs8&t=61s





